

Examiners' Report June 2022

GCSE Combined Science 1SC0 1PH



Edexcel and BTEC Qualifications

Edexcel and BTEC qualifications come from Pearson, the UK's largest awarding body. We provide a wide range of qualifications including academic, vocational, occupational and specific programmes for employers. For further information visit our qualifications websites at <u>www.edexcel.com</u> or <u>www.btec.co.uk</u>.

Alternatively, you can get in touch with us using the details on our contact us page at <u>www.edexcel.com/contactus</u>.

ResultsPlus

Giving you insight to inform next steps

ResultsPlus is Pearson's free online service giving instant and detailed analysis of your students' exam results.

- See students' scores for every exam question.
- Understand how your students' performance compares with class and national averages.
- Identify potential topics, skills and types of question where students may need to develop their learning further.

For more information on ResultsPlus, or to log in, visit <u>www.edexcel.com/resultsplus</u>. Your exams officer will be able to set up your ResultsPlus account in minutes via Edexcel Online.

Pearson: helping people progress, everywhere

Pearson aspires to be the world's leading learning company. Our aim is to help everyone progress in their lives through education. We believe in every kind of learning, for all kinds of people, wherever they are in the world. We've been involved in education for over 150 years, and by working across 70 countries, in 100 languages, we have built an international reputation for our commitment to high standards and raising achievement through innovation in education. Find out more about how we can help you and your students at: www.pearson.com/uk.

June 2022

Publications Code 1SC0_1PH_2206_ER

All the material in this publication is copyright

© Pearson Education Ltd 2022

Introduction

This was the fifth year of examining this specification, being paper 3 of combined science at higher level. This examination was the first live series since 2019. Questions were set to test candidates' knowledge, application and understanding from six topics in the specification:

- Topic 1 Key concepts of physics
- Topic 2 Motion and forces
- Topic 3 Conservation of energy
- Topic 4 Waves
- Topic 5 Light and the electromagnetic spectrum
- Topic 6 Radioactivity

It was intended that the examination paper would allow every candidate to show what they knew, understood and were able to do. Within the question paper, a variety of question types were included, such as objective questions, short answer questions worth one or two marks each and longer questions worth three or four marks each. Three questions assessed candidates' knowledge of practical procedures, namely Q1(b)(i) and Q1(b)(ii) concerning thermal insulation, Q4(b) concerning momentum conservation – this included an open response question attracting 4 marks and Q5(b) and Q5(c) about alpha particle scattering, including setting up a bench top model. The standard of answers on practical questions was variable with some candidates showing good procedural knowledge, whilst for others there was a clear lack of familiarity shown, especially with the momentum conservation investigation.

Candidates continued to do well with most calculation questions, although some didn't cope well with the units involved.

Successful candidates were:

- well-acquainted with the content of the specification
- skilled as a result of having been engaged with practical work during their course
- competent in quantitative work, especially in using equations
- well-focused in their comprehension of the question-at-hand
- willing to apply physics principles to the novel situations presented to them


Less successful candidates:

- had gaps in their conceptual knowledge of the topics of this paper
- had gaps in their procedural knowledge, relating to their practical work
- misread and / or misunderstood the symbols used in equations
- did not focus sufficiently on what the question was asking
- found difficulty in applying their knowledge to new situations

This report will provide exemplification of candidates' work, together with tips and/or comments, for a selection of questions. The exemplification will come from responses which highlight successes and pitfalls, with the aim of aiding future teaching of these topics.

Question 1 (b)(i)

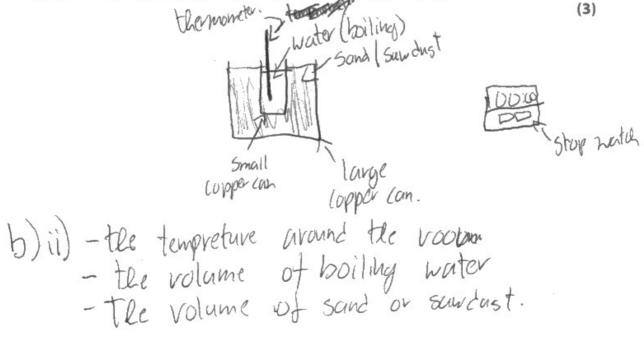
(b) A student uses the apparatus in Figure 1 to find out which of two materials, sand or sawdust, is the better insulator.





The student also has a kettle to boil water, a thermometer and a stop clock.

(i) Draw a labelled diagram to show how the student should set up the equipment to investigate which material is the better insulator.





The use of the thermometer in water (alone) was a key differentiating feature in performance. This candidate has that, as well as the expected surround of insulator.



Candidates need to think 'What am I measuring?' and 'to what purpose?'. That ought to prevent them putting the thermometer in the sand or sawdust.

(b) A student uses the apparatus in Figure 1 to find out which of two materials, sand or sawdust, is the better insulator.


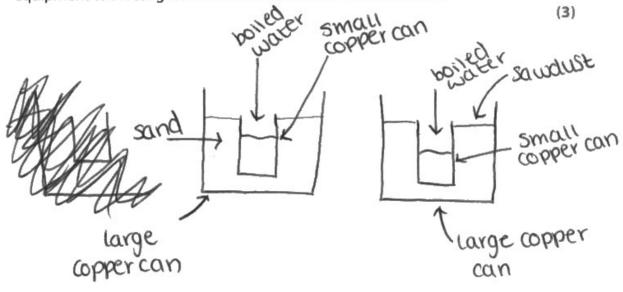


Figure 1

The student also has a kettle to boil water, a thermometer and a stop clock.

(i) Draw a labelled diagram to show how the student should set up the equipment to investigate which material is the better insulator.





This candidate produces an exemplary drawing in terms of clarity. Unfortunately they forgot to include the thermometer, without which the test wouldn't yield any conclusion. Therefore, they miss out on mark point 2 of the mark scheme.

Question 1 (b)(ii)

(ii) Give three factors that the student must control in this investigation.

The temperature the Kettle hearts the Wester 6.

2 The amount of Ganel (Saudeet used.

3 The amount of wester in the can.



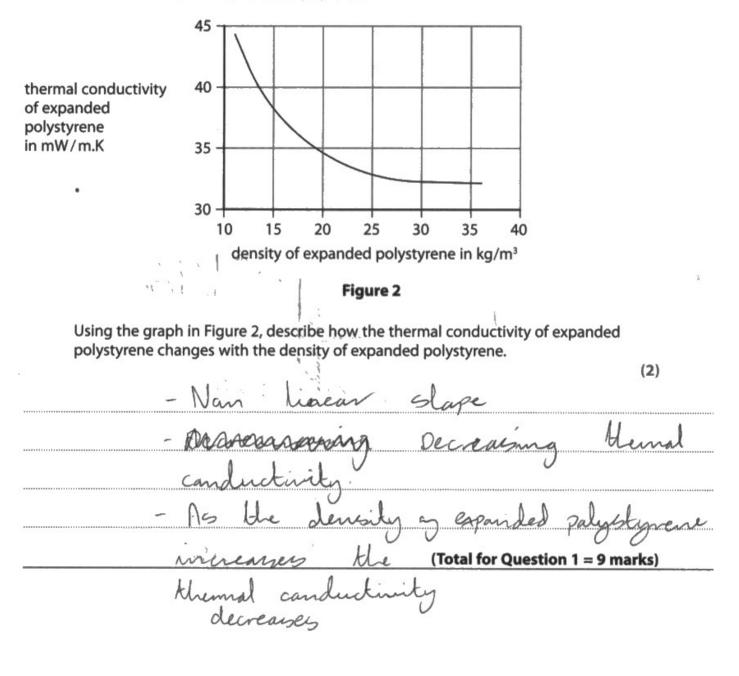
Many candidates fail to appreciate the idea of control variables. So they would say 'temperature' or 'time' which are not controlled to make this a fair test. **Starting** temperature (temperature of water from the kettle) and time **interval**, over which the two tests are made are key control variables.

Notice that the candidate uses the word 'amount' for insulator and water. In this series this was allowed. That's why this candidate has scored full marks on this question. Candidates should not presume this for the future. It is scientific to specify 'thickness of insulator' and 'mass of water' and that is what should be done. (3)

Question 1 (c)

(c) Expanded polystyrene, used to insulate buildings, has different densities.

Figure 2 shows how the thermal conductivity of expanded polystyrene changes with the density of expanded polystyrene.





This is, by now, a standard graph interpretation question – 1st mark trend, 2nd non-linear idea.

This candidate has both of these responses.

A lot of candidates quoted read off data from the graph, which was not credited.

(c) Expanded polystyrene, used to insulate buildings, has different densities.

Figure 2 shows how the thermal conductivity of expanded polystyrene changes with the density of expanded polystyrene.

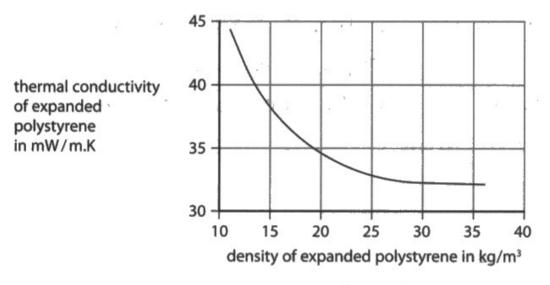


Figure 2

(2)

Using the graph in Figure 2, describe how the thermal conductivity of expanded polystyrene changes with the density of expanded polystyrene.

As the density of the expanded polystrene increases, the thermal conductivity is reduced. nis is shown as at 10 kg/m³ of polystrene thermal conductivity is around 45 mW/m.K, while at 35 kg/m3 it is at around 32.5 mW/m.K. (Total for Question 1 = 9 marks)



Question 2 (a)(i)

2 (a) Figure 3 is a speed limit sign from a European motorway.
 The speeds shown are in km/h (kilometres per hour).



Figure 3

(i) The sign tells drivers to drive at a slower speed in wet weather.

Explain why it is safer for drivers to drive at a slower speed in wet weather.

(2) Neather is wet, it means that oad means that longer to brake and that be d Sh



This candidate scores both marks. Firstly, they identify 'less friction', and secondly the consequence that 'it will take longer to brake'.

The specification majors on the idea of stopping distance and it is hoped that candidates would focus on this. 'Longer to brake' was accepted in additional guidance.



The specification can guide you. Point 2.29 says 'Explain that the **stopping distance** is affected by a range of factors . . .'.

In questions like this make stopping distance the focus of your argument.

2 (a) Figure 3 is a speed limit sign from a European motorway.

The speeds shown are in km/h (kilometres per hour).




Figure 3

(i) The sign tells drivers to drive at a slower speed in wet weather. Explain why it is safer for drivers to drive at a slower speed in wet weather. (2) Wet weather makes roads wet. Therefore Stidling is more likely as the griction on the tires and the road is not high enough to Stop as puickly when breaks

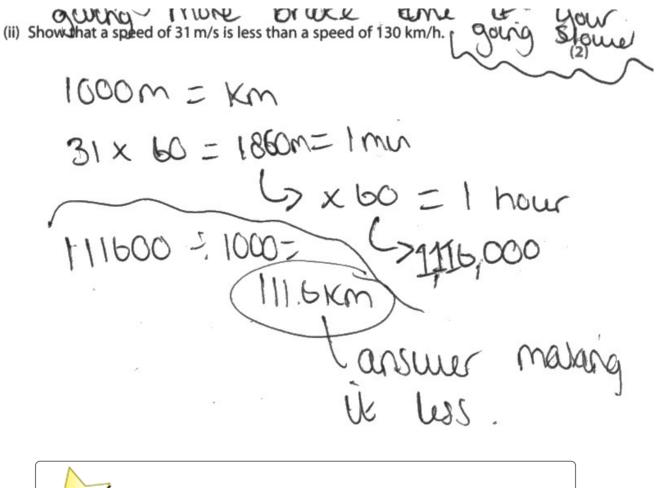


The candidate shows the correct idea about friction now being 'not high enough'.

The second mark may be earned from the reference to skidding (mark point 4 on the mark scheme) or the 'stop as quickly' comment (mark point 2).

J

Question 2 (a)(ii)





There were two possible routes taken to answer this question:

- either convert 31 m/s to km/h
- or convert 130 km/h to m/s

This candidate chooses the first route effectively.

Full marks are obtained.

(ii) Show that a speed of 31 m/s is less than a speed of 130 km/h. dangerous. (2)

= 36.1

Storman is tanger 31 m/s is less than 36. 1 m/s

-1000 1000m = 10m ×1000



This candidate converts 130 km/h to 36.1 m/s.

The mark scheme allows for intermediate marks if the evaluation goes awry.

Either converting km to m or converting h to s could get that intermediate mark.

Question 2 (a)(iii)

(iii)

The driver's reaction time is the time between the driver seeing an emergency and starting to brake.

A car is travelling at a speed of 31 m/s.

The car travels 46 m between the driver seeing an emergency and starting to brake.

X

Calculate the driver's reaction time.

Give your answer to 2 significant figures.

Speed = distance \div time 46 \div 31 = 1.5

1.5 driver's reaction time S

(3)



Most candidates were able to achieve full marks on this question.

This may be achieved using the formula rearranged or the equivalent use of the memorisation triangle, which the candidate uses here.

The third mark was gained through citing correct significant figures at the end.

Some candidates forgot to do that, leaving their answer as 1.48 s and a few truncated that answer to 1.4 s, limiting them to 2 marks.

Question 3 (a)(i)

3 (a) (i) An aircraft starts from rest and accelerates along the runway for 36s to reach take-off velocity.

Take-off velocity for this aircraft is 82 m/s.

Show that the acceleration of the aircraft along the runway is about 2 m/s².

Assume the acceleration is constant. Acceleration = change in velocity + time taken (2) 82 + 36 = 2.27



This was a straightforward calculation. The vast majority of candidates were able to get full marks on this question.

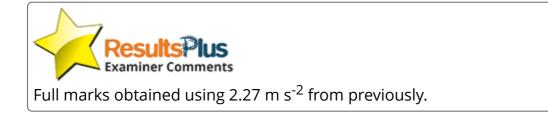
Question 3 (a)(ii)

(ii) Calculate the distance the aircraft travels along the runway before take-off.Use the equation

$$\frac{\frac{v^2 - u^2 = 2ax}{2a}}{2a}$$
(3)
$$\frac{\sqrt{2} - \sqrt{2}}{2a} = x$$

$$\frac{(82)^2 - (0)^2}{2(29.2i)}$$

distance =
$$\frac{1681}{m}$$



(ii) Calculate the distance the aircraft travels along the runway before take-off. Use the equation

$$v^2 - u^2 = 2ax \tag{3}$$

$$\frac{\sqrt{3} - \sqrt{3}}{\sqrt{3}} = \frac{3 \times (1 \times 3)}{\sqrt{3}}$$

$$\frac{\sqrt{3} - \sqrt{3}}{\sqrt{3}}$$



Full marks obtained using the abbreviated 2 m s^{-2} from (i).

Note that the mark scheme has ranges of marks to encompass the various possibilities of acceleration values that candidates might use.

(ii) Calculate the distance the aircraft travels along the runway before take-off.
 Use the equation

$$v^2 - u^2 = 2ax$$

 $32^2 - 0^2 = 2(2.27)$

 $6724 = 4.54$

 $(219.13 = X$

(3)

distance = 1219.13 m



This candidate scores 1 mark for the substitution.

The evaluation is wrong and they don't set out clearly the rearrangement to get that second intermediate mark.

Examiners cannot do the work for candidates in that regard.



Set out all your working to ensure you get intermediate marks in case you make a slip. Here the candidate would have got that by writing x = 6724 / 4.54

Question 3 (a)(iii)

A minority of candidates scored the mark here.

Many did not fully explain eg answering 'in case it needs more space', begging the question 'Why?'.

(iii) Suggest **one** reason why the length of the runway used is always much longer than the calculated distance that the aircraft travels along the runway before take-off.

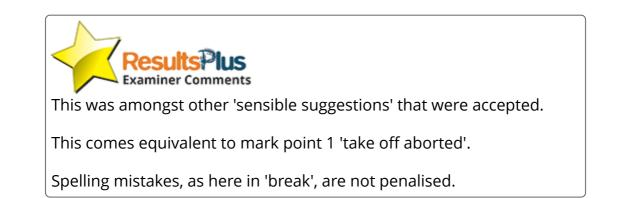


(iii) Suggest **one** reason why the length of the runway used is always much longer than the calculated distance that the aircraft travels along the runway before take-off.

(1)

(1)

```
Alon aone in case of an emergency break.
```



Question 3 (b)(i)

With $\frac{1}{2}$ m v² calculations some candidates fell down on the squaring aspect, but the vast majority achieved success with this.

(b) (i) The aircraft lands with a velocity of 71 m/s.

The mass of the aircraft is 3.6×10^5 kg.

Calculate the kinetic energy of the aircraft as it lands.

$$KE = \frac{1}{2} \times M \times V^{2}$$

$$= \frac{1}{2} \times 3.6 \times 10^{5} \times (71)^{2}$$

$$= 907,380,000$$
(2)

kinetic energy of aircraft = 907,380,000 J



(b) (i) The aircraft lands with a velocity of 71 m/s.

porte containe means co

The mass of the aircraft is 3.6×10^5 kg.

Calculate the kinetic energy of the aircraft as it lands.

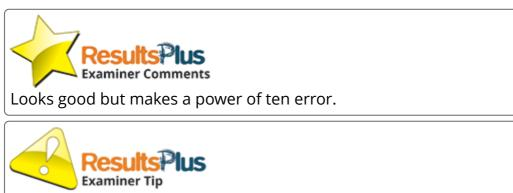
$$k \in = \frac{1}{2} \times m \times u^{2}$$

$$= \frac{1}{2} \times 3.6 \times u^{5} \times 71^{2}$$

$$= 90738000$$

$$= 9.0738 \times 10^{7}$$

kinetic energy of aircraft = 9.0738×10^7 J



Missing out copying down one extra zero after the 8 has cost this candidate.

It is often safer to work in powers of ten on your calculator. Then copy that power of ten answer to the answer line.

Question 3 (b)(ii)

The mark scheme enabled a lot of attainment here, with answers accepted in terms of heat / thermal energy.

Ideas of mechanical transfer and citing energy stores were infrequently seen.

(ii) When the aircraft has come to a stop, all the kinetic energy has been transferred to the surroundings.

Give one way that the energy has been transferred to the surroundings.

(1)ough eny



This may score either mark point 2 (the friction reference) or mark point 3 (thermal reference).

Question 4 (b)(i)

Very few candidates could describe the practical and the measurements needed to calculate momentum before and after the collision.

Understanding of momentum is weak.

Most candidates did not think of the impact of the sticky pads, and often said that the trolley would bounce back instead of sticking together. This candidate has realised they go on together.

(b) Students investigate conservation of momentum using two identical trolleys.

A card is then added to trolley A.

Some of the apparatus is set up as shown in Figure 4.

trolley A trolley **B** sticky pads card runway books Figure 4 (i) Describe an investigation the students could carry out to show that momentum is conserved when these two trolleys collide. You may add to the diagram to help with your answer. measure mass of trolley & and trolley B. (4)· measure distance between trolley A and trolley B (eq. from front wheel - Holley A to Front wheel - Holley B) release trolley A and let 100 down slope, record collide timo takes Holley B to with work out speed of trolley A 5=. distance the 2 trolleys travel measure collision. and * Final momentin WORK • initia both trolleys. For (momentum = massy & velocits)



This is a well-constructed answer.

The candidate describes using distance – time measurements to obtain velocities. That is perfectly acceptable. Where candidates have knowledge of the use of light gates that is commended.

The mark scheme has 8 points, from which any 4 may accrue marks.

This answer scores on mark points 1, 2, 3, 4 and 6.

It achieves a maximum 4 marks.

Question 4 (b)(ii)

Nearly all candidates believe the slope is there to give trolley A the speed or momentum it needs to collide with trolley B.

Extremely few got the mark, with some understanding of friction-compensation.

(ii) Give a reason for the runway being at a slope.

(1)





(ii) Give a reason for the runway being at a slope.

(1)

And so troiley A mores dawn the stope at a constant -



This scores mark point 2. The realisation that the aim is to get constant speed down the slope is very acceptable.

Question 4 (c)(i)

This question involved calculating force from the change of momentum of a tennis ball, with the sign of the velocity before/after being key. Full marks, therefore, were extremely rare. The vast majority of candidates scored 0 or 1. Very few candidates spotted that they had to convert the time (milliseconds involved).

(c) Figure 5 shows a racket and a tennis ball.

The tennis ball is travelling towards the racket at a velocity of 8.2 m/s. The ball is hit back in the opposite direction at a velocity of 15 m/s. The ball has a mass of 0.075 kg.

1

1

The ball is in contact with the racket for 12 ms.

(i) Calculate the average force exerted by the ball on the racket.Use the equation

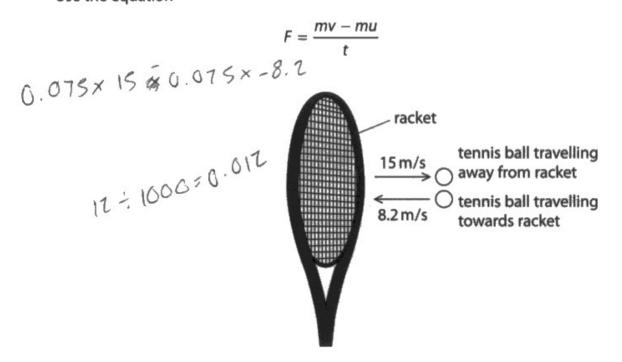


Figure 5

$$\frac{1.125 \times \text{Final velocity} = 0.075 \times \text{K} = 1.125}{1.125}$$

$$\frac{1.125 \times 1000}{1.125 \times 1000} = 0.075 \times -8.2 = -0.615$$

$$\frac{1.125 \times (-0.615)}{1.000} = \frac{1.74}{0.012} = 1.45$$

force = 145 N

(3)



This candidate sets out their working in a way that may be easily followed.

The realisation that the sign of the velocity matters is clear to see.

The calculation of change in momentum divided by time is clearly evident as well.

Finally 12ms have been correctly converted to 0.012s.



Velocity is a vector, as is momentum. So you can't ignore the direction things are travelling in.

The candidate sees velocity to the right as positive, and velocity to the left as negative.

Notice the way they set out the conversion of ms to s.

Small steps, clearly set out, can earn intermediate marks.

Question 4 (c)(ii)

Showing knowledge of Newton's third law could readily earn the full 2 marks. Only a half of candidates could do that fully.

Only a few candidates tried to apply the law to this situation, which was really what was asked for.

(ii) Describe how Newton's Third Law of Motion applies to the collision between the racket and the ball.

The	Jac	-Ce	that	is exe	nted b	by the	, bal	(00	the	
									the	
							-		the	
					0	60		30		
the	SN	but	in the	other	(To	5N, the racket will return (Total for Question 4 = 11 marks)				

direction.

This is a good example of how to approach the question with a response that 'applies to the collision between the racket and the ball'.

(ii) Describe how Newton's Third Law of Motion applies to the collision between the racket and the ball.

(2)

(2)

Newtons Third law means that the force exerted by in magnitude ball onto the racket is equal and opposite to force that e racket exerts on the ball, bein er of VANY ction force



(ii) Describe how Newton's Third Law of Motion applies to the collision between the racket and the ball.

Because every force has an equal in size reaction force and an opposite direction reaction force. The force arrows are equal in size and opposite directions



This was typical of an answer that scored 2 marks for the general statement.

One mark for equal and one for opposite.



Mark schemes may not always be as generous as this.

You should aim to apply your knowledge to the case at hand.

(2)

Question 5 (a)

Most candidates scored 0 marks on this question.

Some made progress, but invariably did not know how to handle nanometres.

Candidates were sorely lacking in appreciating a plausible 'number of atoms'.

5 (a) Rutherford devised an experiment to fire alpha particles at thin gold foil.

It was found that alpha particles were scattered by the gold foil.

The gold foil was about 4.0×10^{-7} m thick.

A gold atom has a diameter of about 0.15 nm.

Estimate how many gold atoms would fit across this thickness of gold foil.

(2)

40× 10 m - 0.4 micrometres 0.0=1 400-0.15=2666.6-2667



This candidate can handle the units involved expertly, converting 4 x 10^{-7} m to nm via micrometres. So then dividing nanometres by nanometres gives the correct number.

number of atoms =



'Nano' is one of a number of SI prefixes you should know.

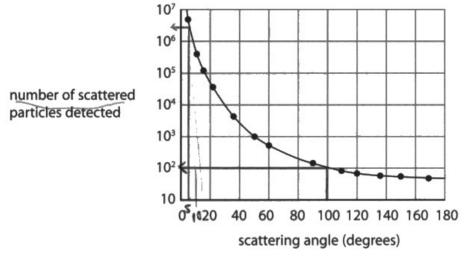
It's in the 'Key concepts of Physics' (Topic 1) of the specification.

Question 5 (b)(i)

Attainment here was appreciably greater than in Q05(a).

Wide tolerances in reading off the graph were allowed, permitting a half of all candidates to gain full marks.

(i) The number of particles detected at each angle in a given time is shown on the graph in Figure 7.





Use information from the graph.

Estimate the ratio of the number of particles scattered through 5° to the number of particles scattered through 100°.

(2)

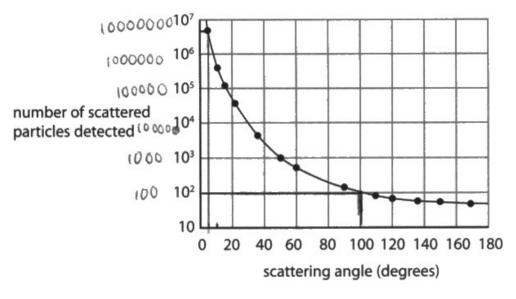
ratio = 10^{6-5} ; 10^{2}



Clear working from the graph is seen.

The answer lies well within the tolerances set.

(i) The number of particles detected at each angle in a given time is shown on the graph in Figure 7.





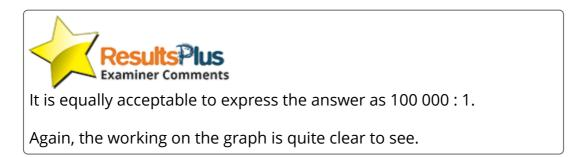
Use information from the graph.

Estimate the ratio of the number of particles scattered through 5° to the number of particles scattered through 100°.

(2)

107 : 16² 1000000 70: 100 100000 : 1

ratio = 100000 : 1



Question 5 (b)(ii)

This was an open response question of 4 marks. There was effective differentiation, especially for higher grades.

Most candidates were aware of the nucleus, with a large majority of these being able to describe a feature of it to earn another mark. However it was clear that many candidates were not familiar with this experiment and could not describe it.

Many were distracted by going into electron configurations (shells etc.)

(ii) Explain how the difference in the number of particles scattered at different angles gives evidence for the current model of the structure of the atom.

(4) he current model of the atom positive nucleus. ha small ce 1 1 1 1 pha Da NOINE 0 a the Ian Pina an Pir



To achieve marks any four from the six mark points could be credited. This candidate scores on mark points 1, 2, 4, 5 and 6, yielding the maximum of 4 marks. (ii) Explain how the difference in the number of particles scattered at different angles gives evidence for the current model of the structure of the atom.

(4) There is Small char posofiller C nuclias 1100 nich 2 cles 200 ち 17 S only decle mi Υ4 ne 2c-Ce 50 Da 0 81

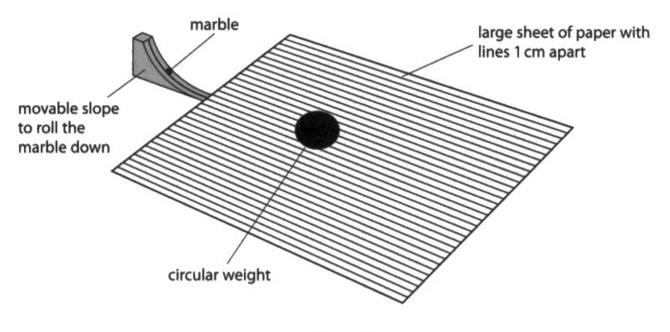


This scores on mark points 5 and 6, in the opening two lines.

It fails to match any of the other mark points with clarity and ends with the electron shells distraction.

Question 5 (c)(i)

Some candidates scored a mark for rolling the marble, with a few then going on to describe a method to measure the scattering.



(c) Students are given the apparatus shown in Figure 8 and a protractor.



 Describe how the students could use the apparatus to model the scattering of alpha particles.

(2) They could roll the marble down the slope at different points and Mark where the marble stops each time on the paper to see a spread/seatter

Roll the marble down (1st mark) mark where the marble goes (2nd mark).

(c) Students are given the apparatus shown in Figure 8 and a protractor.

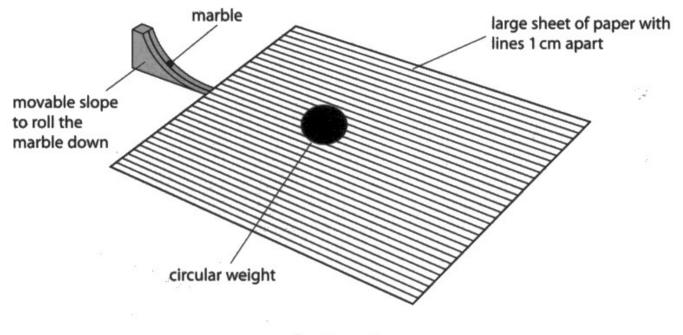


Figure 8

(i) Describe how the students could use the apparatus to model the scattering of alpha particles.

vie protractor to measure one degress in which me alpha particles deglect. see how many on apart me deglections are. (2)



This response is good regarding measurement but then lacks the basic instruction to roll the marble down in the first place.



Sometimes what you may think is obvious needs to be stated.

Ask yourself 'Could someone else perform this experiment by following my instructions?'.

Are your instructions complete?

Question 5 (c)(ii)

It appears there is little understanding of the term 'modelling' in a scientific context. This is evidenced in such responses as "It has marbles when you're meant to use alpha particles and a weight instead of a gold atom, there's no fluorescent screen, so it's nothing like the experiment at all".

A number of candidates put vague answers about the model being "not accurate".

(ii) Give one limitation of this model.

(1)

The weight and the marke are both not charged so cannot

replicable have the nucleus has a positive charge, deflecting particles.



Matches mark point 1 on the mark scheme.

Note that the mark scheme is very broad allowing any one of seven possible ways of answering.



Models are like computer games. They are not the real thing but aim to 'replicate' aspects of the real world in a pretend version.

Question 6 (b)(i)

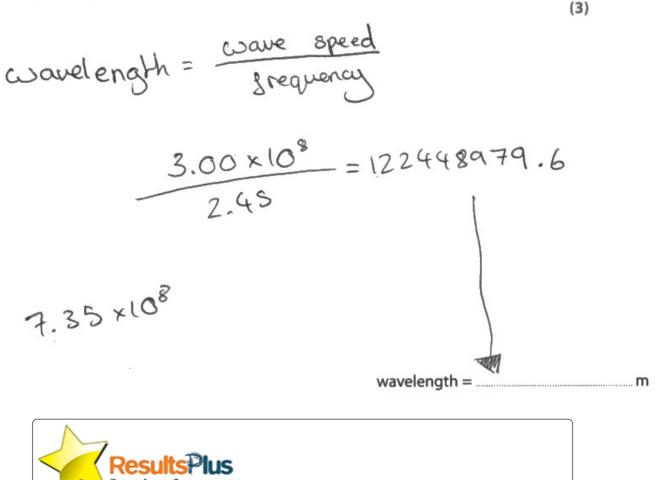
The vast majority of candidates scored 2 marks out of 3 here.

They could rearrange the equation and substitute, but a lack of knowledge of "Giga" prevented all but a very few from gaining full marks.

(b) (i) A microwave oven uses waves of frequency 2.45 GHz.

Calculate the wavelength of the microwaves.

The velocity of light is 3.00×10^8 m/s.



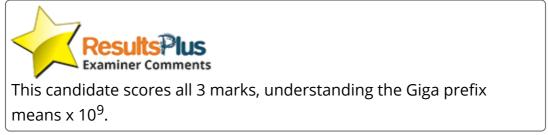
The power of ten error still allowed 2 marks out of the 3 available.

Giga is one of the SI prefixes you are required to know – see Topic 1 of the specification.

(b) (i) A microwave oven uses waves of frequency 2.45 GHz.

Calculate the wavelength of the microwaves.

The velocity of light is 3.00×10^8 m/s. Jigg Viloov Mega Viloov Mega Viloov Vilo Viloo 8108 5100 - Wavelinn Vilo Viloo 8109 - Wavelinn Stordu (3) were speed = graquar X wavelongly 3.00× (0°~1) wavelength = 0.122 m 2.USGMZ X 1000 000 000 3.00 × 10 m/ - 6 - 0122 245000000 M7



Question 6 (b)(ii)

This tended to be an either / or question.

Many candidates scored 0 marks and a good number scored 3 marks with very few getting the intervening marks.

There was significant mathematics demand; an input amount being asked for, given an output amount and the efficiency.

(ii) The microwave oven is 55% efficient and transfers 42 000 J of energy to some food when it is heated.

Calculate the total amount of energy that must be supplied to the oven.

(3)Etabel every= useful 2,0000 ×100 55 5383-63 => 76 3.63 UNE 36 3161

energy supplied to oven = 763.6



2 marks out of 3.

Missing converting the 55% to 55/100 resulted in missing a mark.

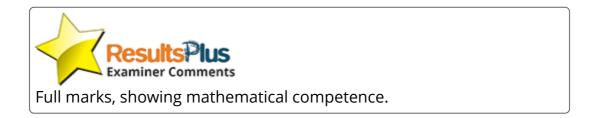
(ii) The microwave oven is 55% efficient and transfers 42000 J of energy to some food when it is heated.

Calculate the total amount of energy that must be supplied to the oven.

(3)

$$55/.=$$
 2 42000
 $42000 = 763.63$
 55
 $763 \times 100 = 76363.63$

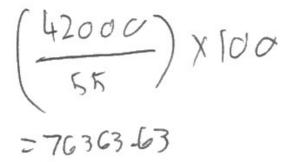
energy supplied to oven = 76363 J




(ii) The microwave oven is 55% efficient and transfers 42 000 J of energy to some food when it is heated.

Calculate the total amount of energy that must be supplied to the oven.

(3)



energy supplied to oven = 76353-63 J



(ii) The microwave oven is 55% efficient and transfers 42000 J of energy to some food when it is heated.

Calculate the total amount of energy that must be supplied to the oven.

$$efficiency = \underbrace{\text{the substitution mark, as well as the rearrangement mark.}}_{\text{total charges for the selection of the sele$$

Question 6 (c)

Almost all candidates were able to access Level 1 if they wrote something about the two wave types, notably regarding their uses.

A fair number of candidates were able to answer at Level 2; comparisons were usually made about either the comparative danger, or the wavelength / frequency to earn credit.

To achieve level 3, candidates needed to talk reasonably about *the production of the waves*. That was the key deal breaker.

These radiations are produced in different ways.

X-rays are emitted when electrons within an atom go through energy changes.

Radiowaves are produced by electrons in circuits.

Compare X-rays with radio waves.

Your answer should refer to

- the uses of both types of radiation
- the different ways that electrons are involved in producing X-rays and radio waves.

have the are the second highest Frequency in the EM spectrum, X-rays and subsequently have the second smallest wavelength, uliereas, adio the lowest frequency nane auelength These highest tearre but theer waves Uses 1000 are X-ray Uzea obtain to see it an insight into vojuries -, only internal duen high frequence in alloots. writy systems gul. communications and satellite communications renorm that can puss through the Tonsphere. es are produced ulien an atom truse are energy changes in atoms, electroni being n energy through absorption ir shell an atom ga aden etired energy levels. Whereas radio waves are produced by an a oscillational electrons in a current - which then releases low treater (Total for Question 6 = 13 marks) Everay-unich Is long use welength radio

(6)



This is a model answer, well worthy of the full level 3 – 6 marks.

These radiations are produced in different ways.

X-rays are emitted when electrons within an atom go through energy changes.

Radiowaves are produced by electrons in circuits.

Compare X-rays with radio waves.

Your answer should refer to

- the uses of both types of radiation
- the different ways that electrons are involved in producing X-rays and radio waves.

(6)X roys have a shorter wonderedth to radionavoors. X rays them reichoniques. Rodigwowes we used en communication where Radio wowes tila procedures. They are both led in tronsversa were XTHY CAN Can mitulions down in energ electrons go when month elect - 0W Oscilla producil by eletrons.



This is a clear level 3 answer, with very good ideas shown about the production of x-rays. Radio wave production is not as good but it doesn't need to be. Note the 'or' in the general additional guidance of the mark scheme.

These radiations are produced in different ways.

X-rays are emitted when electrons within an atom go through energy changes.

Radiowaves are produced by electrons in circuits.

Compare X-rays with radio waves.

Your answer should refer to

- · the uses of both types of radiation
- the different ways that electrons are involved in producing X-rays and radio waves.

(6) trai 0 N The. U Um MILMAN mallin munn



A level 2 answer, limited by the lack of credible response regarding the production of the waves.

These radiations are produced in different ways.

X-rays are emitted when electrons within an atom go through energy changes.

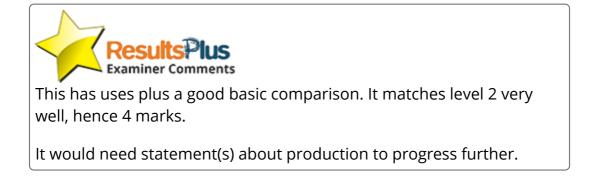
Radiowaves are produced by electrons in circuits.

Compare X-rays with radio waves.

Your answer should refer to

- the uses of both types of radiation
- the different ways that electrons are involved in producing X-rays and radio waves.

X-rays can be used in medicine, as it peneticutes through soft tissue, allouing doctors to see the bonos of patients. Radio names can be used for communication. 9 X-rays have high frequency, therefore if it gots exposed to someone too much it could lead to heath issue radionanes has low frequency meaning that it Queses no socials harm to humans.



(6)

These radiations are produced in different ways.

X-rays are emitted when electrons within an atom go through energy changes.

Radiowaves are produced by electrons in circuits.

Compare X-rays with radio waves.

Your answer should refer to

- the uses of both types of radiation
- the different ways that electrons are involved in producing X-rays and radio waves.

when using X-rays the electrone within an
atom go avoing energy changer so you're able to
visially see the inside of someones body. Whereas
ractionare, are produced by electrons in aircuit, in which
is using you continuing hear your music or your
to as its going on a loop, the electrons are produced in
to as its going on a loop, the electrons are produced in electricity and neatenergy circuit X-rays create light energy, whereas radioware
orate sound energy

(6)



The candidate repeats the stem of the question; that cannot be credited.

The tv comment enables some credit at level 1.

Scores 1 mark.

Paper Summary

Overall this exam gave ample opportunity for candidates to display their knowledge and understanding at grades 4-9.

Candidates have continued to do well with most calculation questions, although many didn't cope well with the units involved, which included the prefixes milli, nano and Giga.

Three questions assessed candidates' knowledge of practical procedures, namely Q1(b)(i) and Q1(b)(ii) concerning thermal insulation, Q4(b) concerning momentum conservation – this included an open response question attracting 4 marks and Q5(b) and Q5(c) about alpha particle scattering, including setting up a bench top model. The standard of answers on practical questions was variable with some candidates showing good procedural knowledge, whilst for others there was a clear lack of familiarity shown, especially with the momentum conservation.

Candidates were hindered in achieving level 3 responses in the 6 mark answer through their lack of knowledge and understanding of how X-rays and radio waves are produced.

Based on their performance on this paper, candidates should:

- make the most of opportunities afforded in school laboratories where they can become acquainted with practical work from the specification. This concerns both core practicals and the suggested practicals. It would benefit candidates to always question 'What is the purpose of this experiment?' making sure they are clear in their minds about it. After the event evaluations are also useful, especially when reflecting about how the experiment could have been improved.
- pay attention to units. The use of wrong units causes candidates to miss out on some marks. A focus needs to be made on the use of metres, kilograms and seconds, as well as derived units eg the Newton or the joule, which requires metres, kilograms and seconds in calculations to end up with energy in joules. Candidates also need to know the standard prefixes eg nano, micro, milli, kilo, Mega etc.
- practice on handling powers of ten in their calculations. They should be able to use their calculators with number in standard form when needed. It often helps to put answers in standard form rather than risk writing too many or too few 000s in an answer.
- take note of the marks allocated to a particular question and respond with a corresponding number of points in their answer. Candidates should take opportunities, where they can, to use diagrammatic illustrations to aid and prompt their explanations.

Grade boundaries

Grade boundaries for this, and all other papers, can be found on the website on this link:

https://qualifications.pearson.com/en/support/support-topics/results-certification/gradeboundaries.html

Pearson Education Limited. Registered company number 872828 with its registered office at 80 Strand, London WC2R 0RL.